Graphical rule of transforming continuous-variable graph states by local homodyne detection

Jing Zhang (张靖)*

State Key Laboratory of Quantum Optics and Quantum Optics Devices, Institute of Opto-Electronics, Shanxi University, Taiyuan 030006, People's Republic of China

(Received 11 July 2010; published 17 September 2010)

Graphical rule, describing that any single-mode homodyne detection turns a given continuous-variable (CV) graph state into a new one, is presented. Employing two simple graphical rules—local complement operation and vertex deletion (single quadrature-amplitude \hat{x} measurement)—the graphical rule for any single-mode quadrature component measurement can be obtained. The shape of CV weighted graph state may be designed and constructed easily from a given larger graph state by applying this graphical rule.

DOI: 10.1103/PhysRevA.82.034303

PACS number(s): 03.67.Bg, 03.67.Mn, 42.50.Dv

Graph states—or equivalently called stabilizer states—-are a particularly interesting class of multipartite entangled states associated with graphs [1,2] and play several fundamental roles in quantum information such as one-way quantum computation, quantum error correction, multiparty quantum communication, quantum simulation, Bell inequalities theorem, etc.

Continuous variables (CVs) are a promising new flavor of quantum information, whose potential is still largely unexplored. CV cluster and graph states have been proposed [3], which can be generated by squeezed state and linear optics [3,4] or optical frequency comb in an optical parametric oscillator [5], and demonstrated experimentally for the four-mode cluster state [6,7]. The one-way CV quantum computation was also proposed with the CV cluster state [8–10] and demonstrated with Gaussian operations experimentally [11].

It is well known that Clifford operations or projective measurement associated with operators in the Pauli group can be described by the stabilizer formalism. For example, the action of local Clifford operations on qubit [1,12] or CV [13–15] graph states can entirely be understood in terms of a single elementary graph transformation rule, called the local complement rule. Moreover, any measurement of operators in Pauli group turns a given qubit graph state into a new one [1,2]. The graphical rule also can describe the effect of Pauli measurement on the qubit graph states. Since CV graph states have many different properties from the qubit, many concepts and methods for qubit cannot be extended to CVs directly. For example, the CV weighted graph states can be expressed by the stabilizer formalism [14]. It is distinctively different from the qubit weighted graph states, which cannot be expressed by the stabilizer formalism. In this paper, how to graphically describe the effect of local Pauli measurements (local homodyne detection) on the ideal (i.e., infinitely squeezed) CV weighted graph states is investigated.

In order to conveniently describe our results, we briefly review some basic elements of the theory of CV graph states and operations which are needed in this paper [3,13,14,16]. The single-mode Pauli operators are defined as $X(s) = \exp[-is\hat{p}]$ and $Z(t) = \exp[it\hat{x}]$, where $s, t \in \mathbb{R}$, $\hat{x} = (\hat{a} + \hat{a}^{\dagger})/\sqrt{2}$ (quadrature amplitude or position) and $\hat{p} = -i(\hat{a} - \hat{a}^{\dagger})/\sqrt{2}$ (quadrature phase or momentum). The Pauli operator X(s) is a position-translation operator, which acts on the computational basis of position eigenstates as $X(s)|q\rangle = |q + s\rangle$, whereas Z is a momentum-translation operator, which acts on the momentum eigenstates as $Z(t)|p\rangle =$ $|p + t\rangle$. The Pauli operators for one mode can be used to construct a set of Pauli operators $\{X_i(s_i), Z_i(t_i); i = 1, ..., n\}$ for *n*-mode systems. This set generates the Pauli group C_1 . For $k \ge 2$, we can recursively define C_k as [17]

$$\mathcal{C}_k = \{ U | U \mathcal{C}_1 U^{\dagger} \subseteq \mathcal{C}_{k-1} \}.$$
(1)

For every k, $C_k \supset C_{k-1}$, and the set difference C_k/C_{k-1} is nonempty.

 C_2 is a group called the Clifford group, which is the normalizer of the Pauli group, whose transformations acting by conjugating, preserve the Pauli group. The Clifford group C_2 for CV is shown [17] to be the (semidirect) product of the Pauli group and linear symplectic group of all one-mode and twomode squeezing transformations. Transformation between the position and momentum basis is given by the Fourier transform operator $F = \exp[i(\pi/4)(\hat{x}^2 + \hat{p}^2)]$, with $F|q\rangle_x = |q\rangle_p$. This is the generalization of the Hadamard gate for qubits. The phase gate $P(\eta) = \exp[i(\eta/2)\hat{x}^2]$ with $\eta \in \mathbb{R}$ is a squeezing operation for CV and the action $P(\eta)RP^{-1}(\eta)$ on the Pauli operators is

$$P(\eta): X(s) \to e^{-is^2\eta/2}Z(s\eta)X(s),$$

$$Z(t) \to Z(t),$$
(2)

in analogy to the phase gate of qubit. The controlled operation is generalized to controlled-*Z* (CZ). This gate CZ = $\exp[i\hat{x}_1 \bigotimes \hat{x}_2]$ provides the basic interaction for two-mode 1 and 2, and describes the quantum nondemolition (QND) interaction. This set {*X*(*s*),*F*,*P*(η),*CZ*; *s*, $\eta \in \mathbb{R}$ } generates the Clifford group. Here, the controlled operation with any interaction strength CZ(Ω) = $\exp[i\Omega\hat{x}_1 \bigotimes \hat{x}_2](\Omega \in \mathbb{R})$ will be used in this paper. Another type of the phase gate will also be utilized *P_X*(η) = *FP*(η)*F*⁻¹ = $\exp[i(\eta/2)\hat{p}^2]$ and the action on the Pauli operators is

$$P_X(\eta): X(s) \to X(s),$$

$$Z(t) \to e^{-it^2\eta/2} X(-t\eta) Z(t),$$
(3)

where $P_X(\eta)^{\dagger} = P_X(\eta)^{-1} = P_X(-\eta)$.

*jzhang74@sxu.edu.cn, jzhang74@yahoo.com

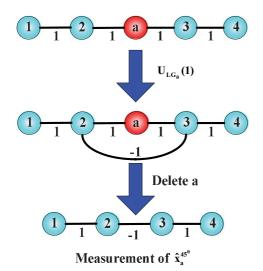


FIG. 1. (Color online) Example of a \hat{x}^{45^0} measurement on vertex a in a linear cluster.

A weighted graph quantum state is described by a mathematical graph G = (V, E) (i.e., a finite set of *n* vertices V connected by a set of edges E [12]), in which every edge is specified by a factor Ω_{ab} corresponding to the strength of modes a and b. The preparation procedure of CV weighted graph states is only to use the Clifford operations: first, prepare each mode (or graph vertex) in a phase-squeezed state, approximating a zero-phase eigenstate (analog of Pauli-X eigenstates), then, apply the QND coupling $[CZ(\Omega)]$ with the different interaction strength Ω_{ik} to each pair of modes (j,k) linked by a weighted edge in the graph. The CV unweighted graph states use the QND interaction all with the same strength. Since all CZ gates commute, the resulting CV graph state becomes, in the limit of infinite squeezing, $g_a =$ $(\hat{p}_a - \sum_{b \in N_a} \Omega_{ab} \hat{x}_b) \to 0$, where modes $a \in V$ correspond to the vertices of the graph of n modes, while modes $b \in N_a$ are the nearest neighbors of mode a. This relation is as a simultaneous zero eigenstate of the position-momentum linear combination operators. The corresponding n-independent stabilizers for CV weighted graph states are expressed by $G_a(\xi) = \exp[-i\xi g_a] = X_a(\xi) \prod_{b \in N_a} Z_b(\Omega_{ab}\xi)$ with $\xi \in \mathbb{R}$.

The local complement operation on vertex a of CV weighted graph state is expressed by [14]

$$U_{LG_a}(\delta) = P_{Xa}(-\delta) \prod_{b \in N_a} P_b \left(\Omega_{ab}^2 \delta\right).$$
(4)

The action of this local complement operation on CV weighted graph states can be stated in purely graph theoretical terms, which completely characterize the evolution of CV weighted graph states under this local complement operation. The graph rule of applying this local complement operation on vertex *a* is described: first obtain the subgraph of *G* generated by the neighborhood N_a of *a*, then reset the weight factor of all edges of this subgraph calculated with the equation $\Omega'_{b_ib_j} =$ $\Omega_{b_ib_j} - \Omega_{ab_i}\Omega_{ab_j}\delta$, at last delete all the edges with the weight factor of zero, and leave the rest of the graph unchanged. Here, a subgraph G[C] of a graph G = (V, E), where $C \subset V$, is obtained by deleting all vertices and the incident edges that are not contained in *C*.

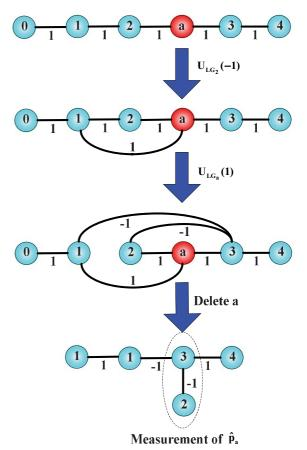


FIG. 2. (Color online) Example of a \hat{p} measurement vertex on a

linear cluster. The vertex 2 was chosen as the special neighbor b_0 .

First, we consider the simplest case of the quadratureamplitude (\hat{x}) component measurement on vertex *a* of CV weighted graph state. After the \hat{x} component measurement on vertex *a* with the result x_a by local homodyne detection, a CV weighted graph state $|G\rangle$ will transform into another weighted graph state $|G'\rangle = U_{x_a}^{(a)}|G - a\rangle$, where G - a denote the graph that is obtained from *G* by deleting the vertex *a* and all edges incident with *a*, and

$$U_{x_a}^{(a)} = \prod_{b \in N_a} Z^{(b)}(x_a).$$
(5)

Thus, in case of a measurement of quadrature amplitude (\hat{x}) , the resulting graph can be produced by simply deleting the measured vertex *a* and related edges from the graph, then translating the measurement result into the momentum component of the neighborhood vertices N_a of *a*. Based on the previously mentioned two simple graphical rules—local complement operation and the single quadrature-amplitude \hat{x} measurement (also called vertex deletion)—the graphical rules for any quadrature component measurement can be obtained as the following.

Any quadrature component of an optical mode is expressed by

$$\hat{x}^{\theta} = (\hat{a}e^{-i\theta} + \hat{a}^{\dagger}e^{i\theta})/\sqrt{2}$$
$$= \cos\theta\hat{x} + \sin\theta\hat{p}.$$
(6)

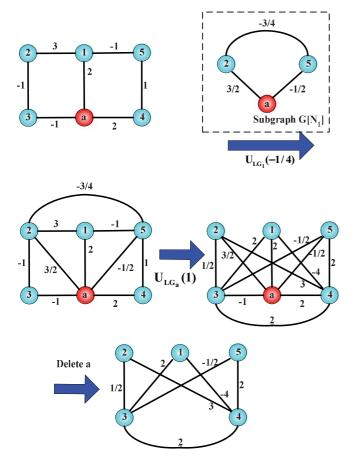


FIG. 3. (Color online) The graphical rule for a \hat{p} measurement on a complex weighted graph state. The vertex 1 was chosen as the special neighbor b_0 .

The basic idea of obtaining the graphical rules for any quadrature component measurement is that, first transform the quadrature-amplitude \hat{x} of vertex a into the measured component $\hat{x}' = \cos \theta \hat{x} + \sin \theta \hat{p}$ by local Gaussian operations, then perform single quadrature-amplitude \hat{x} measurement (vertex deletion). Now we first apply local complement operation $U_{LG_a}(\delta)$ on vertex a of CV weighted graph state. Thus the quadrature amplitude of vertex a is transformed into $\hat{x}'_a = \hat{x}_a + \delta \hat{p}_a$, where $\delta = \tan \theta$. Then we perform the quadrature-amplitude measurement on vertex a with the detection result x'_a . The new graph is obtained by deleting the measured vertex a and related edges from the graph, then translating

the measurement result x'_a into the momentum component of the neighborhood vertices N_a of a. The new graph can be expressed by $|G''\rangle = U^{(a)}_{x'_a}|G' - a\rangle$ and $|G'\rangle = U_{LG_a}(\tan \theta)|G\rangle$. Figure 1 presents an example of a \hat{x}^{45^0} measurement on a linear cluster, which removes the measured mode and still keeps the neighbor vertices to be joined.

Now considering the single quadrature-phase \hat{p} measurement, it requires that δ approach infinite for the local complement operation $U_{LG_a}(\delta)$ on vertex a. Apparently it is impractical. So we consider the different local operations to obtain the graphical rule for a quadrature-phase component measurement. First, one chooses any of neighbor vertex b or vertex a, and applies a local complement operation $U_{LG_b}(-1/\Omega_{ab}^2)$ on vertex b. Then one applies a local complement operation $U_{LG_a}(1)$ on vertex a. Thus, the quadrature amplitude and phase of vertex *a* are transformed into $\hat{x}'_a = \hat{p}_a$, $\hat{p}'_a = \hat{p}_a - \hat{x}_a$ by $P_{Xa}(-1)P_a(-1)$. The new graph can be expressed by $|G''\rangle = U_{x_a'}^{(a)}|G'-a\rangle$ and $|G'\rangle = U_{LG_a}(1)U_{LG_b}(-1/\Omega_{ab}^2)|G\rangle$. An example of a \hat{p} measurement on a linear cluster is depicted in Fig. 2. It is easy to see that two adjacent vertices combine into a single vertex with the bonds attached to each. Figure 3 presents a \hat{p} measurement on a complex weighted graph state.

In summary, the graphical rule of transforming the ideal CV weighted graph state by any single-mode homodyne detection is described. The graphical rule for any single-mode quadrature component measurement is obtained by two simple graphic rules: local complement operation and vertex deletion. This work will be very helpful to specify which graph states can be mapped by the single-mode homodyne detection and to apply in one-way CV quantum computation.

Note added. Recently, another work appeared [18], where two simple and special local homodyne measurements were investigated experimentally.

ACKNOWLEDGMENTS

This research was supported in part by National Science Foundation of China (NSFC) for Distinguished Young Scholars (Grant No. 10725416), National Basic Research Program of China (Grants No. 2006CB921101 and 2011CB921601), NSFC Project for Excellent Research Team (Grant No. 60821004), and Program for the Top Young and Middle-aged Innovative Talents of Higher Learning Institutions of Shanxi.

- [1] M. Hein, J. Eisert, and H. J. Briegel, Phys. Rev. A 69, 062311 (2004).
- [2] M. Hein et al., e-print arXiv:quant-ph/0602096.
- [3] J. Zhang and S. L. Braunstein, Phys. Rev. A 73, 032318 (2006).
- [4] P. van Loock, C. Weedbrook, and M. Gu, Phys. Rev. A 76, 032321 (2007).
- [5] N. C. Menicucci, S. T. Flammia, H. Zaidi, and O. Pfister, Phys. Rev. A 76, 010302(R) (2007); N. C. Menicucci, S. T. Flammia, and O. Pfister, Phys. Rev. Lett. 101, 130501 (2008).
- [6] X. Su, A. Tan, X. Jia, J. Zhang, C. Xie, and K. Peng, Phys. Rev. Lett. 98, 070502 (2007).

- [7] M. Yukawa, R. Ukai, P. van Loock, and A. Furusawa, Phys. Rev. A 78, 012301 (2008).
- [8] N. C. Menicucci et al., Phys. Rev. Lett. 97, 110501 (2006).
- [9] P. van Loock, J. Opt. Soc. Am. B 24, 340 (2007).
- [10] M. Gu, C. Weedbrook, N. C. Menicucci, T. C. Ralph, and P. van Loock, Phys. Rev. A 79, 062318 (2009).
- [11] Y. Miwa, J. I. Yoshikawa, P. van Loock, and A. Furusawa, Phys. Rev. A 80, 050303(R) (2009); Y. Wang, X. Su, H. Shen, A. Tan, C. Xie, and K. Peng, Phys. Rev. A 81, 022311 (2010); R. Ukai, N. Iwata, Y. Shimokawa, S. Armstrong, A. Politi, J. Yoshikawa, P. van Loock, and A. Furusawa, e-print arXiv:1001.4860.

- [12] M. Van den Nest, J. Dehaene, and B. De Moor, Phys. Rev. A 69, 022316 (2004).
- [13] J. Zhang, Phys. Rev. A 78, 034301 (2008).
- [14] J. Zhang, Phys. Rev. A 78, 052307 (2008).
- [15] J. Zhang, G. He, and G. Zeng, Phys. Rev. A 80, 052333 (2009).
- [16] S. D. Bartlett, B. C. Sanders, S. L. Braunstein, and K. Nemoto, Phys. Rev. Lett. 88, 097904 (2002).
- [17] X. Zhou, D. W. Leung, and I. L. Chuang, Phys. Rev. A 62, 052316 (2000).
- [18] Y. Miwa, R. Ukai, J. Yoshikawa, R. Filip, P. van Loock, and A. Furusawa, e-print arXiv:1006.2225.